EASTERN PA COC FIVE-YEAR STRATEGIC PLAN TO REDUCE & END HOMELESSNESS

2017-2022

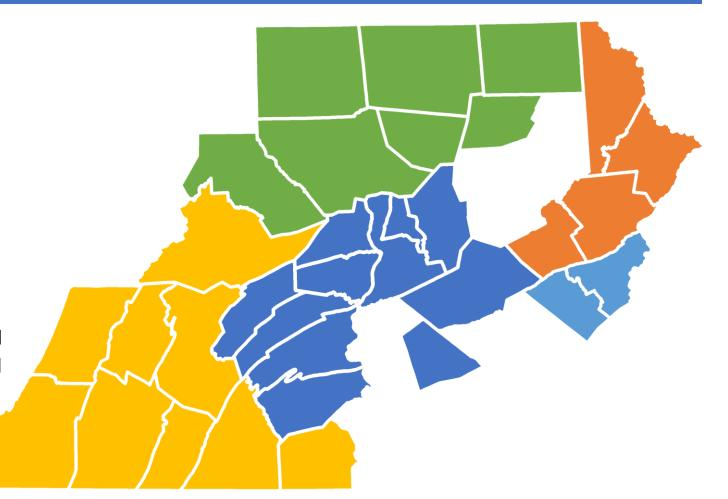
OUR COC

ABOUT THE EASTERN PA CONTINUUM OF CARE

GEOGRAPHY

Includes:

- 33 counties covering nearly 21,000 square miles
- Primarily rural, but with significant urban and suburban communities
- Eleven cities including the City of Allentown, PA's third largest City
- 672 townships
- 337 boroughs, including Centralia Borough the state's least populated borough (10 residents) and St. Clairsville Borough which has the smallest land area of any borough in the state (0.03 miles)



WHO PARTICIPATES IN THE COC?

- Homeless service providers
- Housing providers
- Mental and behavioral health agencies
- Hospitals
- Veterans services
- Education

- Child welfare
- Criminal justice
- State agencies
- County agencies
- Public Housing Authorities
- Many more!

WHAT DOES THE COC DO?

- Coordinates activities
- Advances systems change
- Expands resources
- Serves thousands of people annually

OUR VISION & GUIDING PRINCIPLES

THE VISION & PRINCIPLES DRIVING THE COC'S STRATEGIC PLAN

VISION

- Homelessness will be RARE, BRIEF & NON-RECURRING
- Our system will meet people where they are and offer SUPPORT in OBTAINING & RETAINING HOUSING
- Our system will be SUSTAINABLE
- Our system will WORK WITH OTHER SYSTEMS

GUIDING PRINCIPLES


- Ending homelessness is POSSIBLE
- Homelessness SHOULD NOT DEFINE those who experience it
- HOUSING IS ESSENTIAL to ending homelessness
- We must WORK TOGETHER, engage the wider COMMUNITY & use resources STRATEGICALLY

OUR GOALS

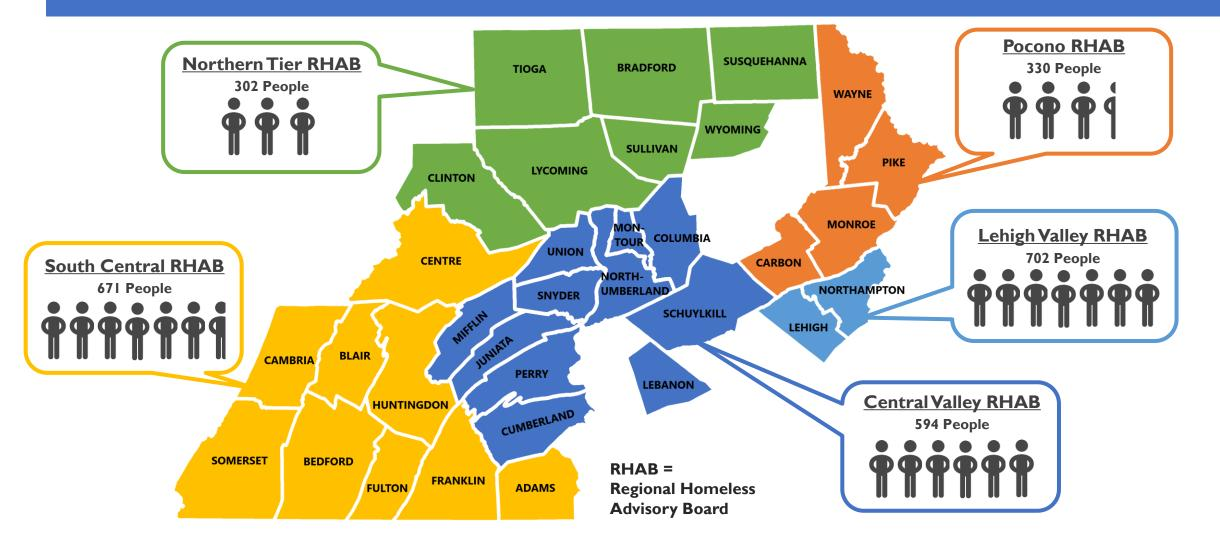
WHAT WE WANT TO ACCOMPLISH

REDUCE ALL HOMELESSNESS

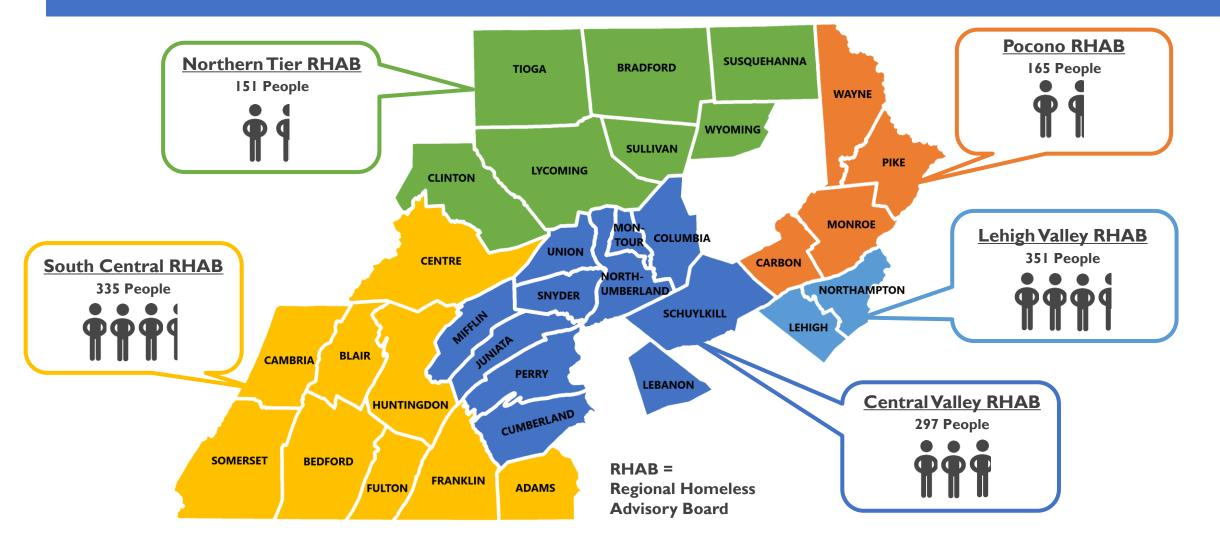
Outcome:
Reduce the number of people experiencing homelessness by 50%



HOMELESSNESS IN 2016



HOMELESSNESS IN 2021




END CHRONIC HOMELESSNESS



Outcome: Achieve & maintain functional zero

- Functional Zero:
 Your system has
 enough resources &
 capacity to quickly
 help those entering
 homelessness obtain
 housing again.
- Chronic
 homelessness:
 Long-term
 homelessness 12+
 continuous or
 episodic months among those with a
 disability.

END VETERAN HOMELESSNESS



Outcome:

Achieve & maintain functional zero

REDUCE HOMELESSNESS AMONG FAMILIES WITH CHILDREN

Outcomes:


- Achieve & maintain functional zero for unsheltered families with children
- Achieve & maintain functional zero for all families with children fleeing domestic violence
- Reduce all homelessness among families with children by 50%



REDUCE HOMELESSNESS AMONG UNACCOMPANIED YOUTH

Outcome: Reduce the number of unaccompanied youth experiencing homelessness by 75%

Youth: those under 25 years of age, including single individuals and parenting youth.



REDUCE THE DURATION OF HOMELESSNESS

5-Year Outcome: Reduce duration to an average of 47 days or less

 The CoC's long range goal is to reduce this average to 30 days or less

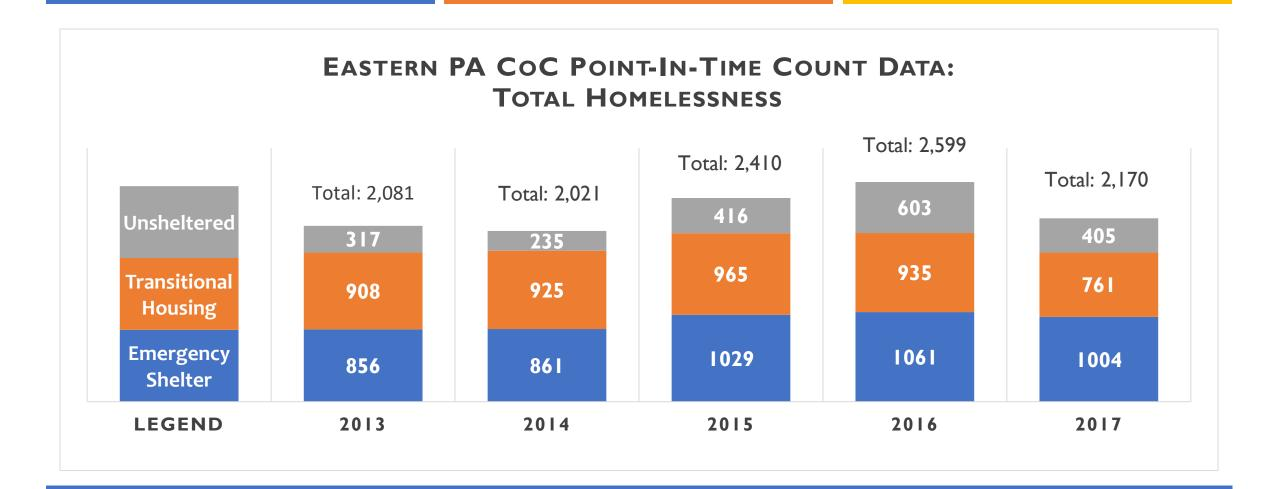


SET A PATH TO END ALL HOMELESSNESS

Outcome:
Achieve & maintain
functional zero



DATA ON HOMELESSNESS IN EASTERN PA WHAT WE KNOW ABOUT THE NUMBER OF HOUSEHOLDS EXPERIENCING HOMELESSNESS

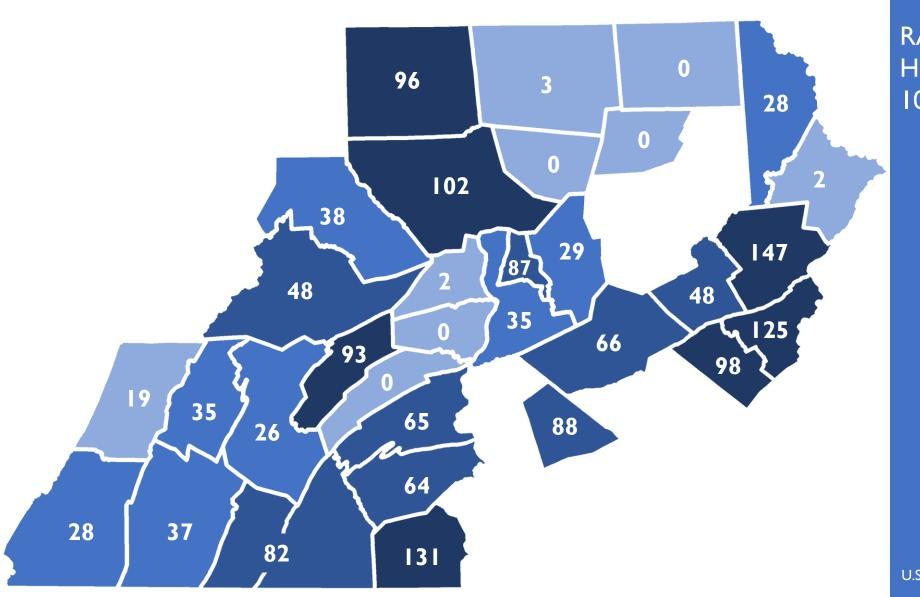


TOTAL NUMBER OF PEOPLE EXPERIENCING HOMELESSNESS

Geographic Area	2014	2015	2016	2017	
Central Valley	546	672	594	516	
Lehigh Valley	604	710	702	736	
Northern Tier	194	218	302	174	
Pocono	167	314	330	273	
South Central	515	495	671	47 I	
EASTERN PA CoC	2,026	2,410	2,599	2,170	

TOTAL HOMELESSNESS BY RHAB: 2014-2017

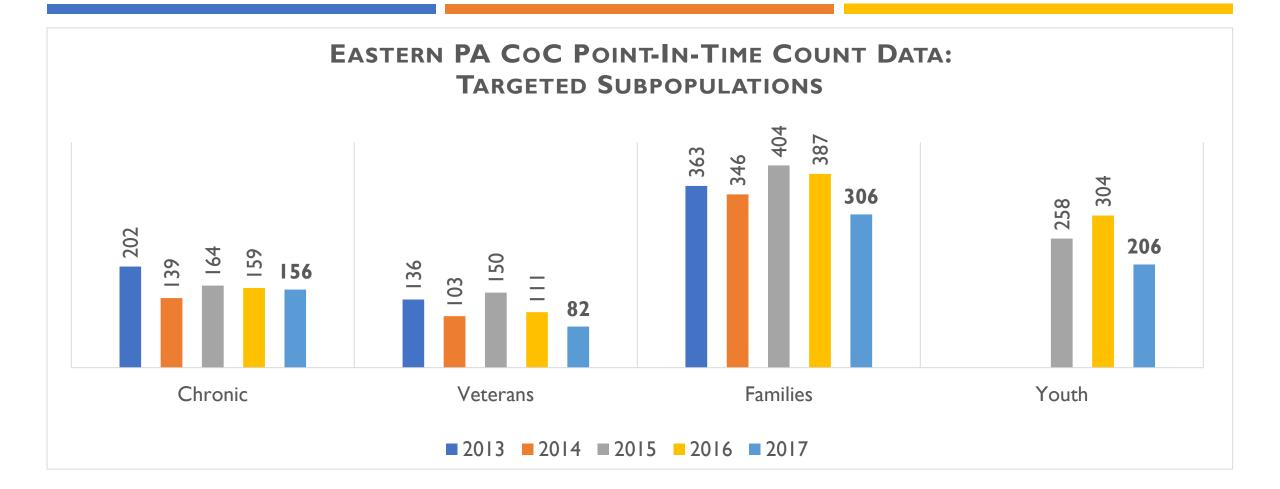
Annual Point-In-Time Count

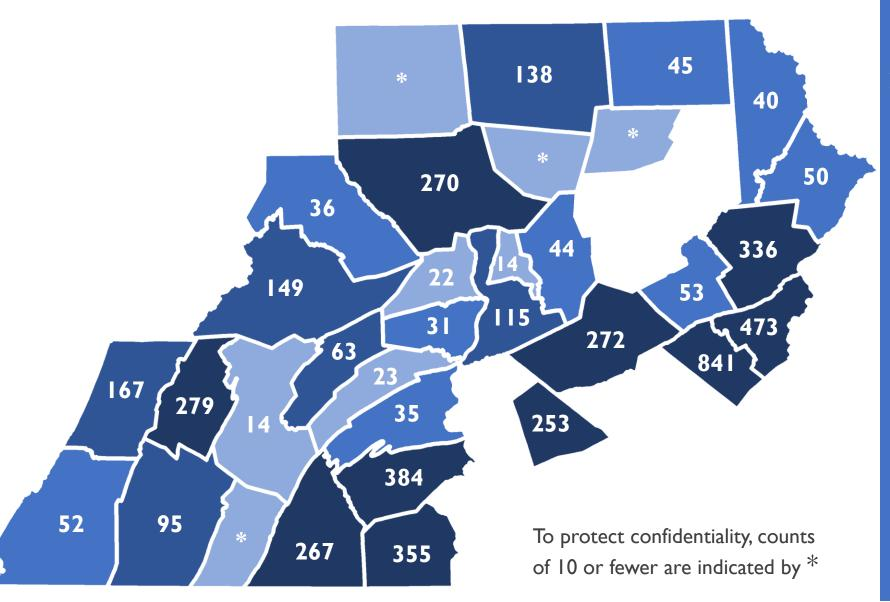


RATE OF HOMELESSNESS PER 100,000 PEOPLE

2017 Point-in-Time Count

U.S. Census Bureau 2016 Population Estimates





HOMELESSNESS AMONG CHILDREN & YOUTH, BIRTH TO 21

Children & Youth Served through McKinney-Vento funds, 2015-16 Program Year: Pennsylvania's Education for Children and Youth Experiencing Homelessness program




COUNTY	People	Chronic	Veterans	Families	Youth	DV
Adams	134	5	4	26	9	24
Bedford	18	0	0	1	1	0
Blair	44	5	- 1	4	5	11
Cambria	25	0	0	7	0	7
Centre	78	4	3	6	16	36
Franklin-Fulton	139	19	4	14	12	17
Huntingdon	12	1	1	- 1	0	7
Somerset	21	3	0	I	3	2

AVERAGE LENGTH OF TIME HOMELESS IN FY 16

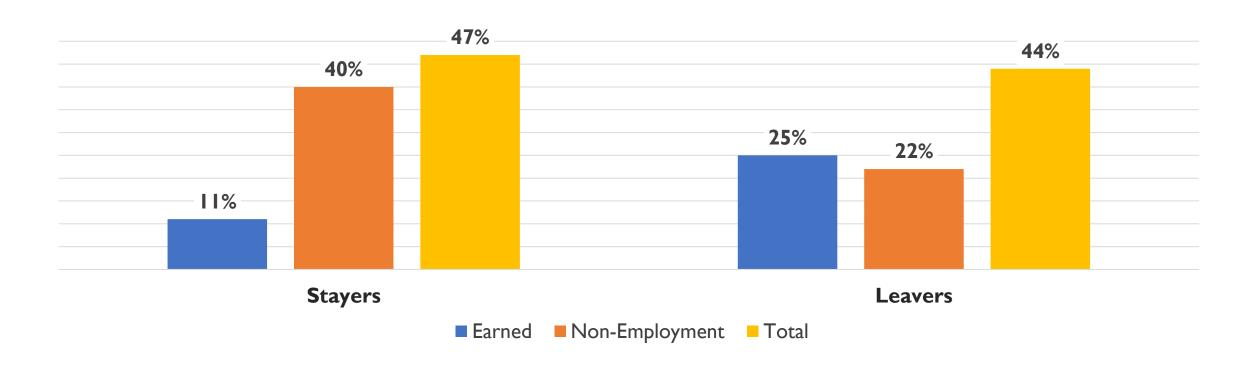


68 Days Emergency Shelter



I 25 DaysEmergency Shelter & Transitional Housing

PERCENT OF COC PROGRAM PARTICIPANTS WHO INCREASED INCOME IN FY16



EXITS TO PERMANENT HOUSING IN FY16



Emergency Shelter, Safe Haven,
Transitional Housing &
Rapid Rehousing

EXITS TO OR RETENTION OF PERMANENT HOUSING IN FY 16



Permanent Housing Programs, including Permanent Supportive Housing

KEY ELEMENTS OF OUR SYSTEM

THE FOUNDATIONS OF OUR STRATEGIC PLAN

PREVENTION & DIVERSION

Work with MAINSTREAM
SYSTEMS & HOUSEHOLDS
AT RISK of becoming homeless to
RETAIN OR IDENTIFY viable
housing options



CLIENT-CENTERED

Provide a CONTINUUM OF HOUSING & SERVICE

options that are appropriately

PRIORITIZED &
MATCHED to those who need them most.



HOUSING FIRST

IMMEDIATELY HOUSE

those who experience homelessness because

PERMANENT HOUSING

is the foundation for regaining STABILITY and achieving SUCCESS



SUSTAINABILITY

Create a SUSTAINABLE, DURABLE SYSTEM of HOUSING & SERVICE

options that engages a wide range of stakeholders from across **THE COMMUNITY.**





STRATEGIES

HOW WE WILL ACCOMPLISH OUR GOALS

PREVENT & DIVERT HOMELESSNESS



- Evaluate & improve discharge planning where needed
- Increase coordination of homeless prevention resources
- Implement diversion programs

STREAMLINE & COORDINATE ACCESS TO HOUSING & SERVICES

- Continue implementation of the CoC's Coordinated Entry system
- Ensure coordination of street outreach within the CoC
- Expand Housing First and low barrier access to homeless assistance



EXPAND THE CONTINUUM OF HOUSING OPTIONS



- Assess housing supply/needs
- Advocate for homeless preferences
- Identify/develop housing champions
- Engage with landlords
- Preserve affordable housing options
- Support inclusionary housing and zoning policies

EXPAND & ALIGN RESOURCES

- Assess funding opportunities
- Engage with other systems to align resources



INCREASE THE ECONOMIC SECURITY OF HOUSEHOLDS



- Effectively collaborate with the workforce development system
- Connect clients to mainstream income supports
- Address barriers to obtaining & maintaining employment
- Work with local employers to expand employment opportunities

INCREASE CAPACITY FOR DATA COLLECTION & ANALYSIS

- Increase provider participation in HMIS
- Leverage data collection efforts related to Coordinated Entry
- Identify data sharing opportunities



ENGAGE IN ADVOCACY TO INCREASE SUPPORT & SUSTAINABILITY



- Enhance internal communications
- Expand external communications efforts

YEAR I PRIORITIES

2017-2018 ACTIVITIES

YEAR I PRIORITIES:

- Increase community-wide engagement & strengthen outreach
- Expand committees & subcommittees
- Continue implementation of Coordinated Entry
- Provide homelessness prevention & diversion education and training
- Expand affordable housing options
- Expand street outreach
- Improve coordination with other systems

JOIN US!

WAYS TO ENGAGE & PARTICIPATE IN THE COC

WAYS TO PARTICIPATE

- Join one of the CoC's committees
- Invite the CoC to present to your organization or a group with whom you work
- Participate in Regional Housing Advisory Board meetings
- Participate in the annual Point-in-Time Count
- Join your county's Local Housing Options Team (LHOT) or local housing coalition
- Got an idea for collaborating with the CoC? Share it!

QUESTIONS? WANT MORE INFO?

To learn more about the Eastern PA CoC:

- Eastern PA CoC Staff
 Lea Dougherty
 570-947-5519, easternpa@dma-housing.com
- Eastern PA CoC Consultant
 Leigh Howard, Diana T. Myers & Associates
 215-576-5130, leigh@dma-housing.com
- Visit http://pennsylvaniacoc.org/

THANK YOU!